

PL-D7912

CMOS | SONY IMX304 | GLOBAL SHUTTER

The PL-D family of cameras links together the benefits of high frame rate CMOS technology with the high speed data throughput of USB 3.0 technology. The PL-D7912 camera provides low noise images for outstanding value for a broad range of industrial applications.



KEY FEATURES

12.29MP

CMOS



















TYPICAL APPLICATIONS

Parts inspection Strength Testing Metrology Biometrics Medical Imaging PCB & Flat Panel Display Inpsection



PL-D7912

TECHNICAL SPECIFICATIONS

SENSOR

Sensor Sony IMX304 CMÓS Global Shutter Туре Resolution 12.29 MP (4096 x 3000) Pixel Pitch 3.45 μm x 3.45 μm Active Area 17.6 mm diagonal

PERFORMANCE SPECIFICATIONS

< 0.03% of signal < 0.4% of signal **PRNU** 70 dB

Dynamic Range 12-bit

Bit Depth Bayer 8, Bayer 12 Packed, Bayer 16 & YUV422 Color Data Formats Mono 8, Mono 12 Packed & Mono 16 Mono Data Formats

FRAME RATES

Resolution Free Running 4096 x 3000 23.4 fps 1280 x 1024 66.2 fps 323.6 fps 640 x 480

Frame rates will vary based on host system and configuration

*Above calculations based on fixed frame rate mode

INTERFACES

Interface | Date rate USB 3.0 | Micro-B | 5Gbps Board Level Trigger 8-pin Molex 1.25mm pitch Connector

Enclosed Trigger Hirose round 8-pin Connector

Software and hardware Trigger 1 input, 3.3V (with internal **Board Level Trigger**

pullup resistor) **Enclosed Trigger Input** 1 optically Isolated 5-12V DC at 4-11 mA

Board Level GPO/Strobe

2 outputs, 3.3V 2 outputs, 3.3V and 1 optically Enclosed GPO/Strobe isolated max 40V DC, max 15mA GPI

1 input, 3.3V (with internal

pullup resistor)

MECHANICALS

Dimensions (mm)

Weight (g) 55 x 38.5 x 30.29

Mounting 35.8 (Board level without optics)

POWER REQUIREMENTS

5V DC (from USB connector)

Voltage Required

PIN NAME & FUNCTION

3.3V power output TRIGGER/GPI 3.3V HCMOS input

Ground

GPO1, 3.3V HCMOS output GPO2, 3.3V HCMOS output

Clock, 3.3V (I2C access for OEMs)

Data, 3.3V (I2C access for OEMs)

No connection

Board connector: Molex (8-pin, 1.25mm pitch, vertical); Cable receptacle: Molex 51021-0800; Cable crimp terminals: Molex 50079-8100

ENCLOSED GPIO INTERFACE PIN OUTPUT DESCRIPTION

VBUS (Power output from USB3 cable)

TRIGGER + (optically isolated) TRIGGER - (optically isolated)

GPO1 + (optically isolated)

GPO1 - (optically isolated)

GPO1, 3.3V HCMOS output (I2C - SCL for autofocus) GPO2, 3.3V HCMOS output (I2C - SDA for autofocus) Ground (logic and chassis ground)

ENVIRONMENTAL & REGULATORY

Compliance FCC, CE & RoHS

Shock & Vibration 300 G & 20 G (10Hz - 2KHz)

0°C to 50°C **Operating Temperature** -45°C to 85°C Storage Temperature

SOFTWARE

Pixelink Capture Control & operate multi-camera Pixelink SDK Software Development Kit AcquisitSoopenalysis & reporting

3rd. Party U3V Vision Applications

COMPUTER & OPERATING SYSTEM

Windows Linux x86 Linux Linux ArmV8 ArmV7 Intel i5 or Intel i5 or Arm8 Processor Arm7 (32 bit) (64 bit) better better Memory 4GB 4GB 2GB 2GB recommended recommended Hard Drive 150 MB 150 MB 50 MB 50 MB Space

Operating Windows Ubuntu 7/8/10 Ubuntu 14.04/16.04 14.04/16.04 System 14.04/16.04

Desktop

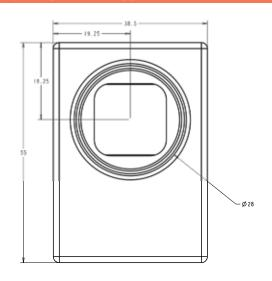
Ubuntu

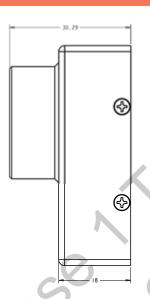


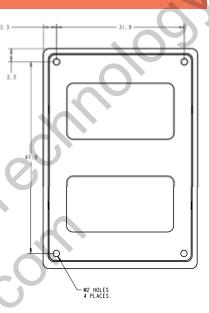
DI_D7912

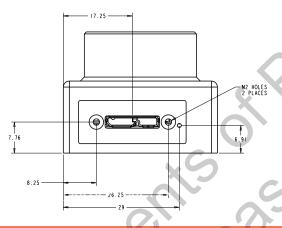
MECHANICAL DRAWINGS & RESPONSIVITY CURVES

MECHANICAL DRAWINGS

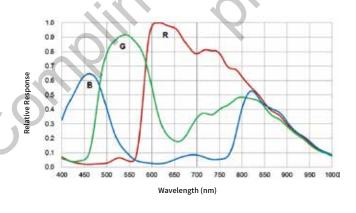




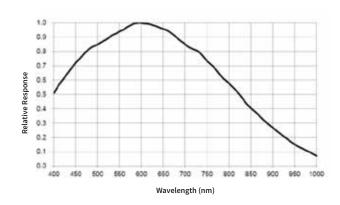




RESPONSIVITY CURVE - COLOR



RESPONSIVITY CURVE - MONO





PL-D7912

PIXELINK'S INDUSTRY LEADING SOFTWARE

PIXELINK CAPTURE

Pixelink Capture is powerful multi-camera software application designed to configure "n" numbers of cameras and stream "n" number of cameras simultaneously in real-time high-quality video viewed in a multi-window environment. Pixelink Capture offers options for complex image enhancements such as; exposure control, filtering, frame-by-frame property changes in addition to multi-camera application testing and configuration.

Pixelink Capture also provides features to measure supporting; point, line, circle, rectangle, polyline and polygon measurements while determining pixel location. After creating spatial calibration, the user can then review and adjust before exporting the findings to an Excel spreadsheet for further analysis. Pixelink Capture also has integrated lens control (zoom & focus) for Navitar motorized lenses and accurate autofocus options for Navitar motorized fine focus mechanisms.

Visit pixelink.com for more detailed information.

PIXELINK SDK

Providing full control of all camera functions, the Pixelink Software Developers Kit (SDK) is the software package of choice for developers and system integrators who are integrating Pixelink cameras into their applications. The Pixelink SDK provides access to the full Pixelink Application Programming Interface (API) and provides sample applications, wrappers for many 3rd party controls, such as LabVIEW, along with full d o c u m e n t a t i o n .

The Pixelink SDK is compatible with Microsoft Windows and popular Linux platforms. When using the Pixelink SDK, developers can integrate Pixelink cameras into their custom applications with ease.

Visit pixelink.com for more detailed information.

AVAILABLE CONFIGURATIONS

PL-D7912CU PL-D7912CU-BL PL-D7912CU-T PL-D7912MU PL-D7912MU-BL PL-D7912MU-T

Color Space C = Color M = Mono NIR = Near Infrared Interface F = Firewire G = GigE U = USB Housing CS = CS Mount S-BL = S Mount Board Level BL = Board Level T = Trigger

